

May 12, 2021

Virtual Creations Inc.

Techno Metal Post Hamilton - Durham PO Box 28 Campbel vi Hamilton Campbellville, ON L0P 1B0 **Building Division** Phone: 905-854-738 **Reviewed for Ontario Suilding Code Compliance.** ect to Corrections Noted and Field Inspections. 21 124654 000 00 R9 06/17/21 Date: Mike Allen Name: Men Approved by:

Re: Permit application - Techno Metal Post

Project: Porch 8'-11" x 6'-3" - Helical Pile Foundation System

294 Bold Street, Hamilton, ON

File: 21036-343a

To whom it may concern,

Following your request, we are pleased to provide you with our confirmation concerning the use of Techno Metal Post(s) as a foundation for the above mentioned project.

1.0 Techno Metal Post

We confirm that our Techno Metal Post (s) will be used to support your project and have been designed to properly support this type of project.

We have planned the use of our Techno Metal Post(s) in accordance to this table:

Model	Steel	Outside diameter		Wall thickness		Helix min. dia.	
P2	Standard	60.3 mm	2.375"	3.91 mm	0.154"	203 mm	8"

You will find enclosed, a shop drawing of our Techno Metal Posts and a proposed Techno Metal Post layout.

2.0 Bearing Capacity

The bearing capacity of the Techno Metal Posts will be determined on site according Building Division required to screw the piles into the ground. The relation between torque and pile bearing capacity is based on load tests done in different types of soil, in accordance with the ASTM-D1143 and ASTM-D3689 (deep foundation) standards, as described in our CCMC report.

Reviewed for Ontario **Building Code Compliance.**

Hamilton

Thus, the Techno Metal Posts will be screwed in until the proper torque is ob Subject to Consecution a cloted following loads.

on Plans and Field Inspections.

	Model	Load *	Working			Ultimate	21 124654	000 00 R9
	P2	Compression	5,3 kN	1 200 lb	7,5 kN		68 0 6/H 7 /21	17-8pts
-	* Estimated load					Name:	Mike Allen	nov 30-20
)	Special Note	es				Approved b)y:	Draft A_

3.0

If there is a staircase leaning directly on the ground, three options are possible so that the staircase can move freely during the freeze and thaw period. It is possible to install Techno Metal Post piles under the last step of the stairs or to provide a system of moving joints (hinges) or not to connect, with a fixed joint, the stairs to the structure on piles.

We recommend keeping a clearance of 150 mm (6") between the structural elements (helical piles, wooden structures, steel frame, etc.) and the surface on the ground to prevent any risk of movement caused by the swelling or shrinking of the soil. Furthermore, special attention should be given to low areas (where water or snow can accumulate, water downspouts, etc.), and to areas where the ground is sloped in such a way that water / ice can accumulate under the structural elements.

The design of the pile-based structure is not part of our mandate.

4.0 Standards Reference

The Techno Metal Posts are made of steel according to the ASTM A500 grade C and CAN/CSA-G40.21-98 construction steel standards.

The Techno Metal Posts will be installed in accordance with the requirements of CCMC Evaluation Report 13059-R.

The load calculations are in accordance with the requirements of the OBC 2012.

5.0 CCMC 13059-R Evaluation Report

Since the 8th of April 2002, according to the evaluation report from the CCMUI Cing Division Construction Material Centre), Techno Metal Post is the first helical foundation system in Canada accepted into the Canadian National Building Code (NBC).

Enclosed is a copy of the CCMC Evaluation Report 13059-R

6.0 Conformity Report

After the installation, we will provide a conformity report signed and regarding the bearing capacity of the Techno Metal Posts. This report will be billed to you to you will be billed to you to you will be billed to you will be will be a sea to you will be will be a sea to you will be w

7.0 Validity limitation

This permit application is only valid for Techno Metal Post helical piles and an installation by a certified representative of Techno Metal Post.

Therefore, any installation made by another company other than Techno Metal Post cancels the validity of this permit application.

Hoping you will find this document satisfactory. Please do not hesitate to contact us for additional information.

Sincerely yours,

Valérie GROLEAU, P.Eng.



Residential - Commercial - Industrial

Hamilton

Reviewed for Ontario Building Code Compliance.

Subject to Corrections Noted on Plans and Field Inspections.

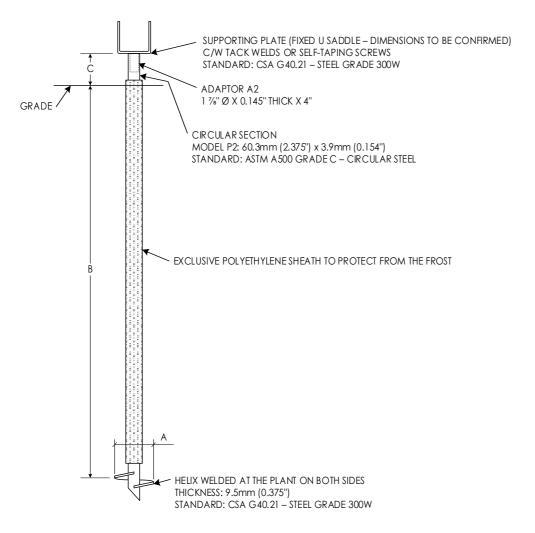
Mike Allen

Approved by



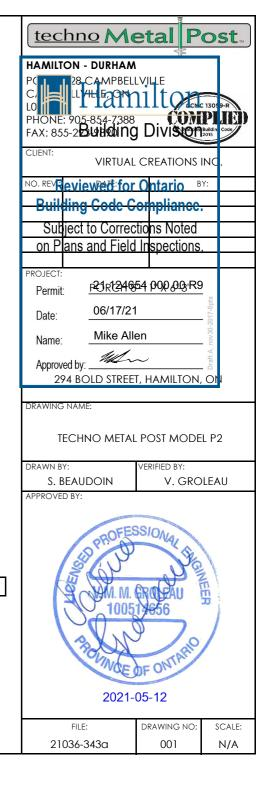
APPENDIX I

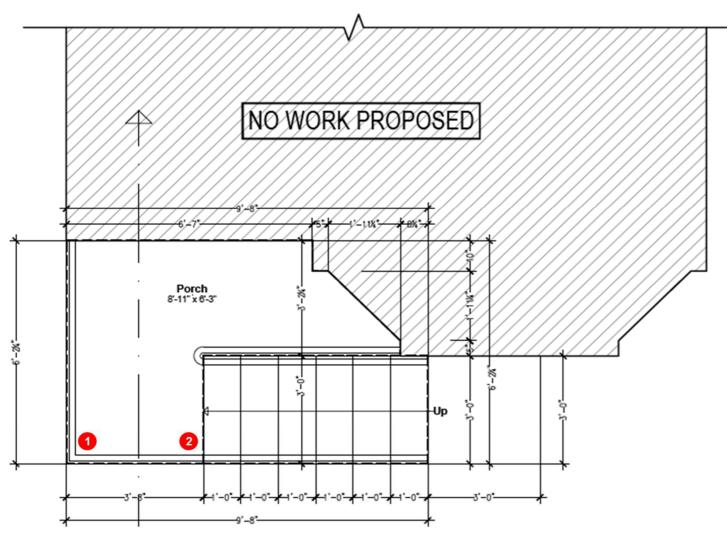
Shop Drawing and Techno Metal Post Layout



A = 203 mm (8") MIN. **B** = 1.22m (4') MIN. **C** = 152 mm (6")

LOAD*	WORKING		ULTIMATE		
COMPRESSION	5,3 kN	1 200 lb	7,5 kN	1 680 lb	





REEF.: EXTRACT OF PLAN REALISED BY VIRTUAL CREATIONS INC.; 294 BOLD STREET, HAMILTON, ON.; DATE: MAY 11, 2021; SHEET: A1-02.

TECHNO METAL POST MODEL P2 TO BE INSTALLED - LOAD SEE DRAWING 001



	Hamilton Building Division				
Reviewed for Ontario Building Code Compliance. Subject to Corrections Noted on Plans and Field Inspections.					
Permit: Date: Name: Approved by:	21 124654 000 00 R9 06/17/21 Mike Allen				

APPENDIX II CCMC Document



Evaluation Report CCMC 13059-R
Techno Pieux™/Techno Metal Post™

MASTERFORMAT: Evaluation issued: Re-evaluated:

Revised:

Reviewed for Ontario Building Code Compliance.

Subject to Corrections Noted on Plans and Field Inspections.

31 62	16.01
Perm <u>itoo2</u> -(21 124654 000 00 R9
Date: ²⁰¹⁷⁻⁰	0806/17/21
2018-0	07-12
Name:	Mike Allen
Approved by	M

1. Opinion

It is the opinion of the Canadian Construction Materials Centre (CCMC) that "Techno Pieux"/Techno Metal Phot when used as an auger-installed steel pile foundation system in accordance with the conditions and limitations stated in Section 3 of this Report, complies with the National Building Code 2015:

- Clause 1.2.1.1.(1)(b) of Division A, as an alternative solution that achieves at least the minimum level of performance required by Division B in the areas defined by the objectives and functional statements attributed to the following applicable acceptable solutions:
 - Clause 4.2.3.8.(1)(e), Steel Piles
 - Sentence 4.2.3.10.(1), Corrosion of Steel
 - Sentence 4.2.4.1.(1), Design Basis
 - Subclause 9.4.1.1.(1)(c)(i), General (structural requirements)

This opinion is based on CCMC's evaluation of the technical evidence in Section 4 provided by the Report Holder.

Ruling No. 03-06-95 (13059-R) authorizing the use of this product in Ontario, subject to the terms and conditions contained in the Ruling, was made by the Minister of Municipal Affairs and Housing on 2003-06-06 (revised 2018-03-07) pursuant to s.29 of the *Building Code Act*, 1992 (see Ruling for terms and conditions). This Ruling is subject to periodic revisions and updates.

2. Description

"Techno Pieux" / Techno Metal Post" is an earth anchor constructed of single, double or triple helical-shaped, circular steel blades welded to a steel shaft.

The steel blades conform to CAN/CSA-G40.21-M98 and are available in diameters of 150 mm to 600 mm. They are constructed as a helix with a carefully controlled pitch. The diameter and number of blades are chosen based on the bearing capacity of the soil and the load that the auger-installed steel pile is designed to support.

The steel shaft conforms to ASTM A 500/A 500M-10a, grade C and is available in diameters of 47.6 mm, 60.3 mm, 88.9 mm, 101.6 mm, 141 mm and 168 mm, with a wall thickness of 3.7 mm, 3.9 mm, 5.5 mm or 7.6 mm, 5.7 mm, 6.6 mm and 7.1 mm, respectively. The shaft is covered with a ribbed polyethylene pipe, which acts as a frost sleeve to isolate the pile from being jacked up by annual frost heave in the surrounding soil. The central shaft is used to transmit torque during installation and to transfer axial loads to the helical blades. It also provides most of the resistance to lateral loading.

The foundation system comes with various accessories, such as support plates to adapt it to the building structure, extension shafts and connectors, which conform to CAN/CSA-G40.21-M98.

The piles are screwed into the ground using mechanized equipment. Sufficient downward pressure (crowd) is applied to advance the anchor one pitch distance per revolution until the applied torque attains a specified value. Extensions are added to the central shaft as needed. The applied loads may be tensile (uplift), compressive (bearing), shear (lateral), or a combination thereof. The piles are rapidly installed in a variety of soil formations and are immediately ready for loading after installation.

Figure 1 shows a typical steel pile with a single helix.

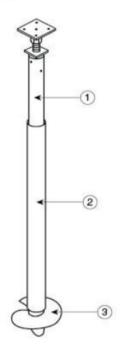




Figure 1. "Techno Pieux™/Techno Metal Post™"

- 1. shaft
- 2. sleeve
- 3. helical blade

3. Conditions and Limitations

CCMC's compliance opinion in Section 1 is bound by the "Techno Pieux"/Techno Metal Post" being used in accordance with the conditions and limitations set out below.

- "Techno PieuxTM/Techno Metal PostTM", may be used as a foundation system to support various constructions, provided that it is installed according to the manufacturer's current instructions and within the scope of this Evaluation Report. A certificate attesting to the conformity of the installation and the allowable loads for the piles must be provided.
- Where the "Techno Pieux™/Techno Metal Post™" is installed in granular or cohesive soils or silt, there is a direct relationship between the applied torque and the allowable compressive and tensile loads, which are indicated in Table 1.
- Where the allowable compressive and tensile loads exceed those stated in Table 1, the capacity of the pile to resist those loads must be confirmed by on-site load tests conducted under the direct supervision of a professional registered geotechnical engineer skilled in such design and licensed to practice under the appropriate provincial or territorial legislation.
- · In all cases, a registered professional engineer skilled in such design and licensed to practice under the appropriate provincial or territorial legislation must determine the number and spacing of the auger-installed steel piles required to carry all the loads.

Table 1. Allowable Compressive and Tensile Loads for the "Techno Pieux" / Techno Metal Post". Auger-installed Pile in Granular or Cohesive Soils or Silt⁽¹⁾

Applied Torque		Allowable Loads				
		Compression		Tension		
N·m	(ft-lbs)	kN	(lb)	kN	(lb)	
678	500	10.0	2 250	5.0	1 125	
1 017	750	15.0	3 375	7.5	1 688	
1 356	1 000	20.0	4 500	10.0	2 250	
1 695	1 250	25.0	5 625	12.5	2 813	
2 034	1 500	30.0	6 750	15.0	3 375	
2 373	1 750	35.0	7 875	17.5	3 938	
2 712	2 000	40.0	9 000	20.0	4 500	
3 051	2 250	45.0	10 125	22.5	5 063	
3 390	2 500	50.0	11 250	25.0	5 625	
3 729	2 750	55.0	12 375	27.5	6 188	
4 067	3 000	60.0	13 500	30.0	6 750	
4 406	3 250	65.1	14 625	32.5	7 313	
4 745	3 500	70.1	15 750	35.0	7 875	
5 084	3 750	75.1	16 875	37.5	8 438	
5 423	4 000	80.1	18 000	40.0	9 000	
5 762	4 250	85.1	19 125	42.5	9 563	
6 101	4 500	90.1	20 250	45.0	10 125	
6 440	4 750	95.1	21 375	47.5	10 688	
6 779	5 000	100.1	22 500	50.0	11 250	
7 118	5 250	105.1	23 625	52.5	11 813	
7 457	5 500	110.1	24 750	55.0	12 375	
7 796	5 750	115.1	25 875	57.5	12 938	
8 135	6 000	120.1	27 000	60.0	13 500	
8 474	6 250	124.6	28 021	62.3	14 011	
8 813	6 500	127.5	28 672	63.8	14 336	
9 152	6 750	130.3	29 287	65.1	14 643	
9 491	7 000	132.8	29 865	66.4	14 933	
9 830	7 250	135.3	30 407	67.6	15 204	
10 169	7 500	137.5	30 913	68.8	15 457	
10 508	7 750	139.6	31 383	69.8	15 692	



Table 1. Allowable Compressive and Tensile Loads for the "Techno Pieux" / Techno Metal Post" Auger-installed Pile in Granular or Cohesive Soils or Silt (1) (cont.)

in Granular or Cohesive Soils or Silt ⁽¹⁾ (cont.)							
Applied	Torque	Allowable Loads					
		Comp	ression	Tension			
N·m	(ft-lbs)	kN	(lb)	kN	(lb)		
10 847	8 000	141.5	31 817	70.8	15 909		
11 186	8 250	143.3	32 215	71.6	16 107		
11 524	8 500	144.9	32 576	72.4	16 288		
11 863	8 750	146.3	32 902	73.2	16 451		
12 202	9 000	147.6	33 191	73.8	16 595		
12 541	9 250	148.8	33 444	74.4	16 722		
12 880	9 500	150.0	33 723	75.0	16 862		
13 219	9 750	151.8	34 125	75.9	17 063		
13 558	10 000	155.7	35 000	77.8	17 500		
13 897	10 250	159.6	35 875	79.8	17 938		
14 236	10 500	163.5	36 750	81.7	18 375		
14 643	10 800	168.1	37 800	84.1	18 900		
14 914	11 000	171.2	38 500	85.6	19 250		
15 185	11 200	174.4	39 200	87.2	19 600		
15 456	11 400	177.5	39 900	88.7	19 950		
15 728	11 600	180.6	40 600	90.3	20 300		
15 999	11 800	183.7	41 300	91.9	20 650		
16 270	12 000	186.8	42 000	93.4	21 000		
16 541	12 200	189.9	42 700	95.0	21 350		
16 812	12 400	193.0	43 400	96.5	21 700		
17 083	12 600	196.2	44 100	98.1	22 050		
17 354	12 800	199.3	44 800	99.6	22 400		
17 626	13 000	202.4	45 500	101.2	22 750		
17 897	13 200	205.5	46 200	102.7	23 100		
18 168	13 400	208.6	46 900	104.3	23 450		
18 439	13 600	211.7	47 600	105.9	23 800		
18 710	13 800	214.8	48 300	107.4	24 150		
18 981	14 000	218.0	49 000	109.0	24 500		
19 253	14 200	221.1	49 700	110.5	24 850		
19 524	14 400	224.2	50 400	112.1	25 200		



Note to Table 1:

- The allowable loads identified in this Table are valid when the "Techno Pieux" / Techno Metal Post". cohesive soils or silt. The applied torque is the average of the values attained within the last 600 mm of insta is required when the auger-installed steel piles are installed in a recently backfilled site. In these cases, Tab the allowable loads need to be determined by on-site confirmatory testing.
- **Lamilton** e 1 does not apply and Building Division
 - Where conditions (soil and environmental) are determined to be corrosive to steel, protection of the steel shall be provided. The determination of the presence of corrosive conditions and the specification of the corrosion protection shall be registered professional engineer licensed to practice under the appropriate provincial or territorial legislation' the presence of corrosive conditions is not completed before installation, the product, including all its accessor dipped galvanized, meeting the requirements of CAN/CSA-G164 (ASTM A123/A123M-17) with a minimum another method that provides an equivalent level of protection and abrasion resistance deemed acceptable by
 - The installer of the "Techno Pieux" / Techno Metal Post auger-installed steel piles must be certified by Techno Metal Post approved equipment, the installer must follow the manufacturer's installation instructions and the uses and imital Plans and Pleid Inspections. this Report. Each installer must carry a certification card bearing their signature and photograph.
 - Each "Techno Pieux™/Techno Metal Post™ auger-installed steel pile must be identified with a label containing the following information:
 - · manufacturer's identification; and
 - · the phrase "CCMC 13059-R."

4. Technical Evidence

The Report Holder has submitted technical documentation for CCMC's evaluation. Testing was conducted at by CCMC. The corresponding technical evidence for this product is summarized below.

carried out by a If the Reviewed for Ontario

thi Building Code Compliance. CMC chnoSubject to Corrections Noted

Approved by

Permit:	21 124654 000 00 R9	0
Date:	06/17/21	2017-8nt
Name:	Mike Allen	
	Aud	∇.

4.1 Performance Requirements

4.11 NBC 2010 Compliance Data for "Techno Pieux™/Techno Metal Post™" on which CCMC Based its Opinion in Section 1

"Techno Pieux Techno Metal Post Meri auger-installed steel piles were tested to ASTM D 1143/D 1143M-07, "Standard Test Methods for Deep Foundations Under Static Axial Compressive Load," ASTM D 3689-07, "Standard Test Methods for Deep Foundations Under Static Axial Tensile Load," and ASTM D 3966-07, "Standard Test Methods for Deep Foundations Under Lateral Load."

A total of 66 tests were conducted at 12 different sites in Canada, the United States and France on a variety of granular, silt-based and cohesive soils. Of the 66 tests performed, 37 were in compression and 29 in tension. The intent of the testing was to determine a correlation between the torque applied during installation and the allowable loads.

The test results indicated a factor of safety greater than 2 for 61/66 of the cases. This safety factor was obtained for both the compressive and tensile loads and for all three types of soil. For the other 5 tests (5/66), the factor of safety was 1.8 to 1.9, which was deemed acceptable because the displacement associated with these allowable loads was minimal (1 mm to 8 mm).

Report Holder

Techno Pieux Inc. 1700, rue Setlakwe Thetford Mines, QC G6G 8B2

Telephone: 418-334-4272 Fax: 418-332-4339

Email: info@technometalpost.com Web: www.technopieux.com

Plant(s)

Thetford Mines, QC

Disclaimer

This Report is issued by the Canadian Construction Materials Centre, a program of NRC Construction at the National Research Conmust be read in the context of the entire CCMC Registry of Product Evaluations, including, without limitation, the introduction there information concerning the interpretation and use of CCMC Evaluation Reports.

Readers must confirm that the Report is current and has not been withdrawn or superseded by a later issue. Please refer to http://www.advisory/ccmc_index.html, or contact the Canadian Construction Materials Centre, NRC Construction, National Research Council of CaOttawa, Ontario, KIA 0R6. Telephone 613-993-6189. Fax 613-952-0268.

NRC has evaluated the material, product, system or service described herein only for those characteristics stated herein. The inform Report are directed to those who have the appropriate degree of experience to use and apply its contents. This Report is provided without guarantee of any kind, expressed, or implied, and the National Research Council of Canada (NRC) provides no endorsement j product, system or service described herein. NRC accepts no responsibility whatsoever arising in any way from any and all use and contained in this Report. NRC is not undertaking to render professional or other services on behalf of any person or entity nor to per orm any Reviewed for Ontario person or entity to another person or entity.

Building Division

ation and opinions in this epresentation, warranty, or any evaluated material, eliance on the information

Building Code Compliance.

Subject to Corrections Noted on Plans and Field Inspections.

21 124654 000 00 R9 Permit:

06/17/21 Date:

Mike Allen Name:

Men Approved by: